

ITEM NO. 8

## Santa Clarita Valley Water Agency Annual Safety Program Update

FY 2021/22 July 1, 2021 to June 30, 2022

-Rebecca Lustig, Environmental Health and Safety Supervisor
-Joe Diaz, Emergency Preparedness & Safety Coordinator
-Aaron Southard, Safety Specialist I



## FY 21/22 Safety Projects and Activities



- Monthly worksite and facility inspections
- Monthly Safety Committee Meetings with Supervisors
- Weekly Tailgates
- Weekly COVID-19 meetings
- Noise Assessment and Hearing Conservation Program (HCP)
- Ongoing Heat Illness Awareness and Prevention
- New gas detection meters at ESFP; firmware updates all locations
- Used grant money to purchase emergency communication radios
- Completed Vehicle Back-Up Camera and Alarm Project
- Finalizing re-validation process for the Ammonium Hydroxide Risk Management Program
- Implementation of electronic tools during inspections for safety data management and tracking



### Photos: Back-up Camera and Emergency Radio







## **Emergency Preparedness Activities and Projects**

- Los Angeles County Fire Dept Training
- Emergency Action Plan Training
  - Rockefeller, Pine Street, Rio Vista completed
  - Summit Circle, Earl Schmidt updating
- Emergency Safety Monitor Program
- Emergency Supplies (stockpile; worksites)
- Emergency Communication Equipment (ACWA/JPIA Grant Award)
- Alert Media Mass Notification
  - Desktop Takeover
  - Single Sign-On
- FEMA Grants COVID-19 Disaster Funds (PPE and disinfection)
- Emergency response collaboration with City of Santa Clarita, LEPC -Region 1, CalWarn - Region 1, and Los Angeles County- Area B



### **Heat Illness Prevention Plan**

#### **Mitigation Tactics**

- Annual Heat Illness Prevention Training and Tailgates
- Early Start Times
- Electrolyte Drinks and Water
- Portable Shade
- Increased Number of Rest Periods
- Emails Sent on High Heat Days
- Uploaded OSHA/NIOSH Heat Index app on mobile devices





## Safety Department Lead Trainings FY 2021/22 July 1, 2021 to June 30, 2022

### ROUTINE AND ONGOING

- Respiratory FIT Testing
- AHA approved First Aid/CPR/AED
- Hands on Fire Extinguisher Training
- Chlorine Emergency Shutdown
- New Hire Safety Orientation
- Emergency Action Plan for each worksite

#### SAFETY TAILGATE TOPICS

- Overhead Power Line Safety
- Charged Water Pipes
- Hand Safety
- Heat Illness
- Heavy Lifting

- Slips/Trips/Falls
- Power Tool Safety
- PPE
- Workplace Violence
- Hearing Conservation











# Additional Safety Trainings FY 2021/22 July 1, 2021 to June 30, 2022

IN-PERSON	1
CONTRACT	
TRAINER	

- Hazardous Waste Operations and Emergency Response -(HAZWOPER)
- Confined Space Operations
- Fall Protection
- Electrical Safety
- Rigging and Signal Person

#### **ONLINE**

- Ergonomics
- Defensive Driving
- Hazard Communication
- Hand and Power Tool Safety
- Ladder Safety

- Office Safety
- Confined Space
- Working in Extreme Temps
- Excavation/Trenching



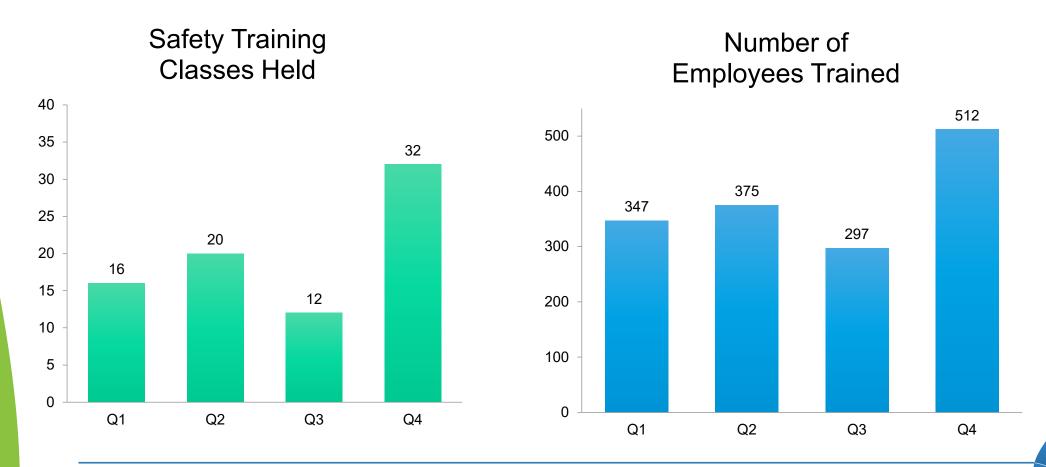








## Safety Training Status FY 2021/22 July 1, 2021 to June 30, 2022



## Regulatory Compliance Accomplishments FY 2021/22

July 1, 2021 to June 30, 2022

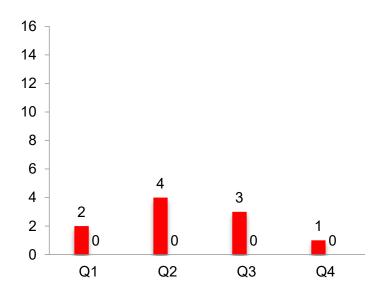
- CalEPA
  - CERS-CA Environmental Reporting System
  - DTSC EPA ID Numbers
- Los Angeles County CUPA Inspections
  - CalARP
  - HM/HW CUPA
  - UST Certification
- CalOSHA
  - Pressure vessels





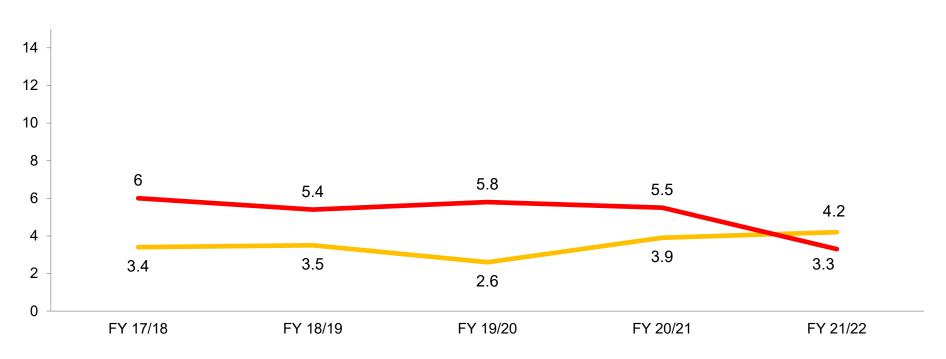
# Incident Data FY 2021/22 July 1, 2021 to June 30, 2022

- Recordable Incidents
- Reportable Incidents



## Recordable Incident Status FY 17/18 to FY 21/22 5 Year Comparison







### **Safety Metrics - Leading Indicators**

Leading Indicator	FY 21/22 Q1	FY 21/22 Q2	FY 21/22 Q3	FY 21/22 Q4	Totals
Safety Meetings: tailgates, committee meetings, pre- construction meetings	109	80	83	65	337
Safety inspections	42	42	42	42	168
<b>Management Participation:</b> Safety Committee meetings, audits	7	6	6	6	25

Covid-19 Weekly Call In Meetings

### Safety Metrics - Lagging Indicators

Indicator/ Formula	Source	FY 21/22 Q1	FY 21/22 Q2	FY 21/22 Q3	FY 21/22 Q4	FY 21/22 Totals	Standard measures
Recordable Incident Rate IR (running IR) Total# Injuries x 200K / Hrs. Worked	Cal- OSHA	3.8	5.7	5.5	1.9	4.2	3.3*
Lost Workday Case (LWC) Rate Total LWC x 200K / Hrs. Worked (per/qtr)	Cal- OSHA	0	1.8	5.5	1.8	2.3	1.2
Experience Modifier (X-Mod-annual rate)	JPIA	0.78	0.65	0.65	0.65	0.65	<1.0 ideal



### Safety Metrics - Vehicle/Driving

Indicator	FY 21/22 Q1	FY 21/22 Q2	FY 21/22 Q3	FY 21/22 Q4	Totals
Vehicle related training sessions: Quarterly Driver Observation Training, Backing Safety, online training, tailgates	13	5	5	9	32
<b>DOT Driver Program:</b> Positive drug/alcohol tests or citations	0	0	0	0	0
Vehicle related incidents* (employee injuries)	0(0)	5(1)	2(1)	6(1)	13(3)
Vehicle related claims	0	1	1	1	3

#### \*ACTIONS TAKEN:

Vehicle and driving safety tailgate meetings; discussed awareness and defensive driving with staff.











## THANK YOU